How to Install TK-80 dew point transmitter In general, "measuring moisture" is more difficult than the other measurements.

To make an accurate moisture measurement, you must select proper piping materials and proper instruments. And you must have proper sampling line system since dew point measurement is depending a great deal on the various factors - the cleanness of the gas, the kind of gas, the flow rate and the pressure, etc.

The best ways of installing dew point transmitter/on-line monitor are different independent of the applications and user's requirements. Such requirements include, Only a small space available to install the system, special requirement for the installation procedure provided by for a factory, or using dew point transmitters in multiple places at once.

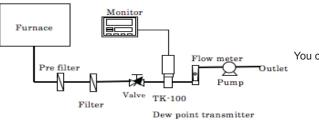
Case1. Sample gas with positive pressure

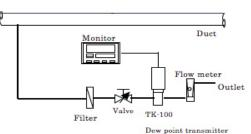
Case 1. Sampling example positive pressure with temperature lower than the room temperature)

It needs to the sample line, a filter and a needle valve (to adjust the flow rate). If there is a possibility that the dew point temperature would be higher than the room temperature, additionally you need to set temperature control system and drain discharging tank in between the dew point transmitter and flow meter.

Case2. Sampling example

negative pressure

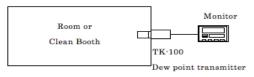




Case2. Sample with negative pressure

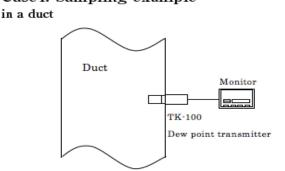
You can install TK-100 directly to a measurement bath like clean booth or a room, which needs to be humidity controlled.

Case3. Sampling example in a bath



Case4. Sampling example

a room, which needs to be humidity controlled.



Case3. Dew point measurement in an environment

You can install TK-100 directly to a measurement bath like clean booth or

Case5. Measurements in Glove Box

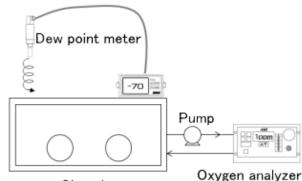
To establish a proper trace moisture control and/or oxygen control in your Glove Box, we offer you a suitable sollution with our Dew point meters and/or oxygen analyzers.

We preparing a various connection type to accordance with your Glove box. You also can leave field installation and after support to us when needed.



Case4. Dew point measurement in a duct

You can install TK-100 directly to a duct. But please be careful not to let the dust or condensation damage the sensor. We recommend you to build a sampling line like Case 1 or 2, using a filter. You can adopt the way of case 4. when your gas is very clean.



Glove box

Starter Kit A / B

Reasonable "Starter kit" helps you to have accurate and smooth and easy sampling . The kit will be shipped in preassembled, equipping a sampling system you need. Starter Kit A includes: Filter, Valve, Flow meter, SUS pipes Starter Kit B includes: Filter, Valve, Flow meter, SUS pipes, and Pump